Feature Brick Lintels

Intermediate gussets to support the outer leaf are added as required Medium Duty Example shown: CC24-100/75/100 FB (temporary base not shown) Lifting points allow for lifting with the feature Sloping web channels bricks pre-installed moisture to the outside - no separate DPC is required for cavity lintels over 150mm high All standard cavity wall lintels are fully insulated Aligning 304 Stainless Steel hangers included to ensure feature bricks are securely affixed Feet hidden in the mortar joint ensure stability during construction Solid full-height profiled end plates channel moisture away to the outside Steps and other optional features are also available in feature brick versions Plaster key is still fitted as standard on the inner Light Duty Example with Step shown: CA16-100/80/125 S50/FB Temporary base supports and aligns the feature bricks remove during construction to point the soffit prior to the mortar curing completely

Feature Brick Lintels

What is "feature brick"?

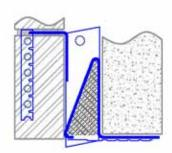
Why use feature brick?

How to order feature brick:

"Feature Brick" lintels conceal the outer leaf support above the first course of masonry, so the lintel is completely hidden; only the brick is visible at the soffit!

The resulting opening features both the natural aesthetic appeal of masonry & the superior structural strength & regulatory compliance of a hidden steel lintel.

A "Feature Brick" lintel is not a special type of lintel, but rather an option available on most standard lintels, including arches - select your lintel and suffix with "FB"!



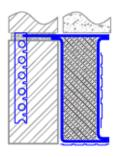
CAVITY WALL LINTELS

The feature brick option is available on all cavity wall lintels, simply specify your lintel as normal and suffix "FB".

CA16-100/80/125 FB (centre section, as installed)

CC24-100/80/100 S50/FB (centre section, as installed)



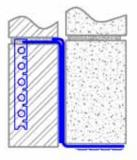


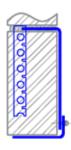
LINTELS FOR DOUBLE SOLID WALLS

The feature brick option is available on all "DC" & "DB" type lintels, a typical example of each is shown here; specify as normal and suffix "FB."

DB23-100/100 FB (centre section, as installed)

DC23-100/100 FB (centre section, as installed)





SINGLE LEAF SOLID WALL LINTELS

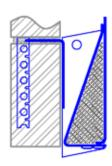
The feature brick option is available for all "SC" & "SLB" type lintels, an SC example is shown left

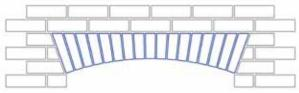
SC23-100 FB (centre sect. with temp. base)

OUTER LEAF LINTELS

The feature brick option is even available for outer leaf lintels! Most types can be accommodated, an OLH is shown right:

OLH27-100/90 FB (centre sect. with temp. base)







Even Arches and other architectural features can be accommodated in feature brick!

